

Orientation & Introduction to Your Coaching Program

Welcome fellow EGO Tamer! We're so happy to have you as part of our family at The EGO Tamer® Academy. We're doing our best to keep everything as simple as possible for you so that you can enjoy the journey and keep your attention on taming the EGO and experiencing more peace and prosperity in your life.

So, let's get started.

To access your coaching program you can click on the link below:

www.TheEGOTamerAcademy.com

When the page opens, enter your user name and password into the login form on the upper right-hand side of the page. (We know one of the first things you'll probably want to do is change your password. Don't worry...those instructions are included a little later in this introduction. (3)





Welcome to Your Homeroom!

After logging in, this is the page you'll land on. We call it your "homeroom." Your homeroom is the front door to everything you need access to in the program.

OK! Let's have a look around.

On the left-hand side of the page is our column logo. If you click on it, it will take you back to the home page for The EGO Tamer® Academy (www.theegotameracademy.com).

Please note that screenshots in this document are for instructional purposes only.

Your homeroom and session pages may look slightly different
depending on which coaching program you joined.





The Coaching Program Indicator

Below our column logo, the first thing that you'll see is the indicator for the coaching program *YOU* belong to.



If you click on the coaching program indicator (the gem), it'll bring you back to your homeroom page from any other page at The EGO Tamer® Academy while you're logged in.



Below the Coaching Program Indicator you'll see...

Announcements

Make it a habit to check for new announcements whenever you log into our coaching program. This is where we provide you with up-to-date information on lessons, schedules and other important information related to your coaching program.





Next you'll see...

Quick Links



Each of the quick links takes you to a different "room" or to information related to your lessons and classes.



• Your Homeroom: This page is the "front door" to everything you'll need access to in the program.

The homeroom page also contains icons for the TETA Basics and TETA Module 2 lessons. By clicking on one of the icons, you'll be directed to a list of lessons for that module where you can click on the lesson title to view that lesson. It is HIGHLY RECOMMENDED that you complete these lessons in the order that they're presented. (For any new lessons that are added, you'll see that lesson listed below the icons on the homeroom page. Once a lesson is "live" on your homeroom page, all you need to do is simply click the blue "Continue reading" link and it will take you directly to your lesson and the handouts and bonus materials that go with it.)





The lesson pages will contain links to any pre-class handouts, videos, and audio mp3 recordings associated with the lesson. (The audio recordings can also be downloaded to your computer or mobile device.)

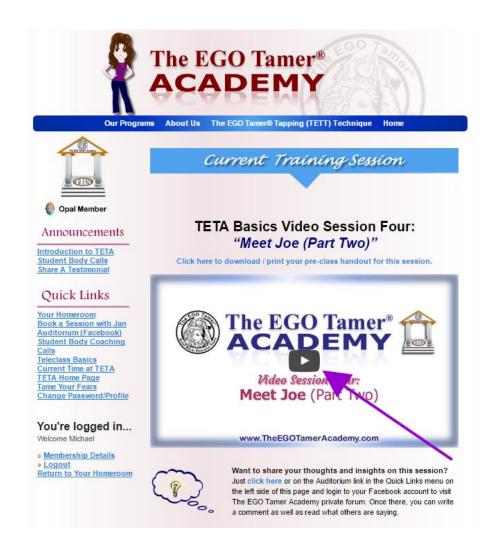
Once you've completed a session, we invite you to share your experience with us and our other students. Log into your Facebook account and then click the **Auditorium (Facebook)** link to join the daily discussions. This is also the place to ask questions as well as get to know your classmates and share celebrations! (Note: If you don't have a Facebook account, it's easy and free to sign up! Just click here and follow their account creation steps.)

Clicking on the link for the <u>pre-class handout</u> will open a PDF document which you can save and print in preparation for the session.





To view a session's video, simply click on the "Play" button and the video will start. (*Make sure you have your speakers turned on so you can hear the audio portion*.)





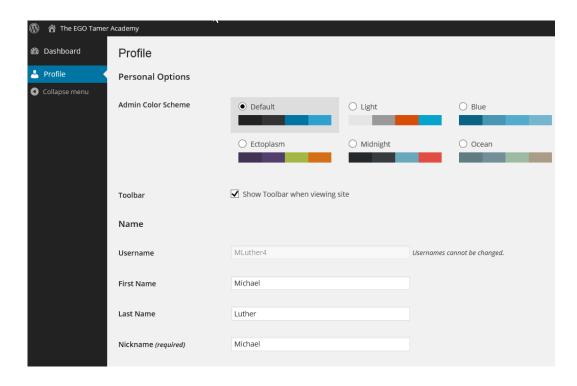
Quick Links (continued)

- **Book a Session with Jan:** If you need additional coaching or a personal session with Jan, you can book that session by clicking on this link. As a student at The EGO Tamer® Academy, you'll enjoy discounted pricing and the ability to book a single session versus a package of three or six sessions.
- Auditorium (Facebook): To participate in our group discussion forum (what we affectionately call the "Auditorium"), you'll need to have a Facebook account. The Auditorium is a private group and only members of The EGO Tamer® Academy will have access to it. You'll be invited to join the group through your Facebook account. If you don't have a Facebook account, just click on the link below to access instructions on how to sign up (...it's easy and it's FREE! ☺).
 Sign up for a Facebook Account
- Student Body Coaching Calls: Clicking on this link will take you to a page that shows the dates and times for our monthly Student Body Coaching Calls. You'll get an email each month prior to the call asking you to sign up for the call. It's free...we just like know who'll be joining us on the call...so please sign up if you're going to participate.
- **Teleclass Basics:** If you've worked with Jan any in the past, you've probably participated in one or more of her teleclasses (classes held over the phone or via Skype). If you're not familiar with teleclasses (or just need a refresher on Jan's guidelines for teleclasses), you can click on the Teleclass Basics link and view information related to how she conducts them.
- Current Time at TETA: Our offices are based in the Charlotte, NC metropolitan area, so if you're not in the same time zone as we are, sometimes it's hard to keep track of what time our classes start (especially when you throw in Daylight Saving Time changes ©). Clicking on this link will take you to a page that shows what time it is in our offices.



Quick Links (continued)

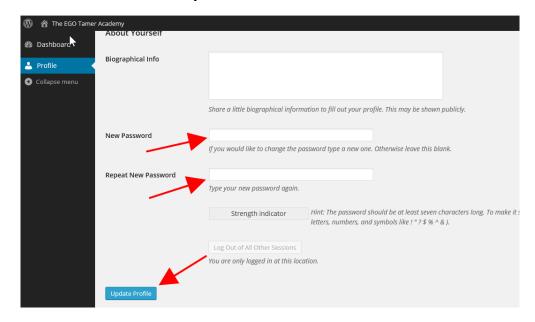
- TETA Home Page: Clicking on this link will take you back to the main/public home page for The EGO Tamer® Academy (<u>www.theegotameracademy.com</u>) – just like clicking on the column logo did.
- Change Password / Profile: (See...we told you this would show up. ③) Just click this link to change your password. It will open a new window (shown below) that has several items related to your profile.



BY THE WAY, YES, YOU'RE WELCOME TO CHANGE THE COLORS AND YOUR PERSONAL INFORMATION, BUT **DO NOT, DON'T, UH-UH, NEVER UNCHECK THE SUBSCRIBE TO MAILING LIST** OPTION. That's like kicking yourself out of school. We don't want that.



If you scroll down to the bottom of the page, you'll see a field labeled **New Password** and a field labeled **Repeat New Password**.



Enter your brand spankin' new password into both of these fields and then click the **Update Profile** button. Once you're done, simply close the window and you'll be back in your homeroom. **TA DAH!**

Logging Out

At the very bottom left hand side of the page you will see a section that shows your login status. You'll only see this when you're actually logged in. Under the status are two links – **Membership Details** and **Logout**.

- Membership Details: Clicking on this link will take you to your membership
 profile (just like clicking on the Change Password/Profile link we mentioned
 earlier). If you click on this link, you can return to your homeroom page by using
 the Back button in your browser.
- Logout: This link does exactly what you'd think it does. It logs you out of your coaching program.



Emails from Us

You may receive periodic emails containing information related to your membership. We promise not to spam you. To ensure that you receive these emails, please add **aweber.com** and **janluther.com** to your email program's safe senders list.

And, as a final note, we've tried to cover all the basics of navigating your coaching program. If there's something we've missed or you need more information about using the website and its contents, don't hesitate to shoot us an email at michael@janluther.com. We'll respond as quickly as possible with the information you need.

HuGs,